

Minmetals Land Limited (Stock Code: 0230.HK)

2019 Interim Results Presentation

September 2019

1XX

Table of contents

- Section 1 Company Overview
- Section 2 Financial Review
- Section 3 Operational Review
- Section 4 Strategy & Guidance
- Section 5 Appendices



THE REAL PROPERTY AND A DECEMBER OF





Section 1

Company Overview



Company Overview

Minmetals Land is the sole Hong Kong listed real estate development flagship of China Minmetals Corporation

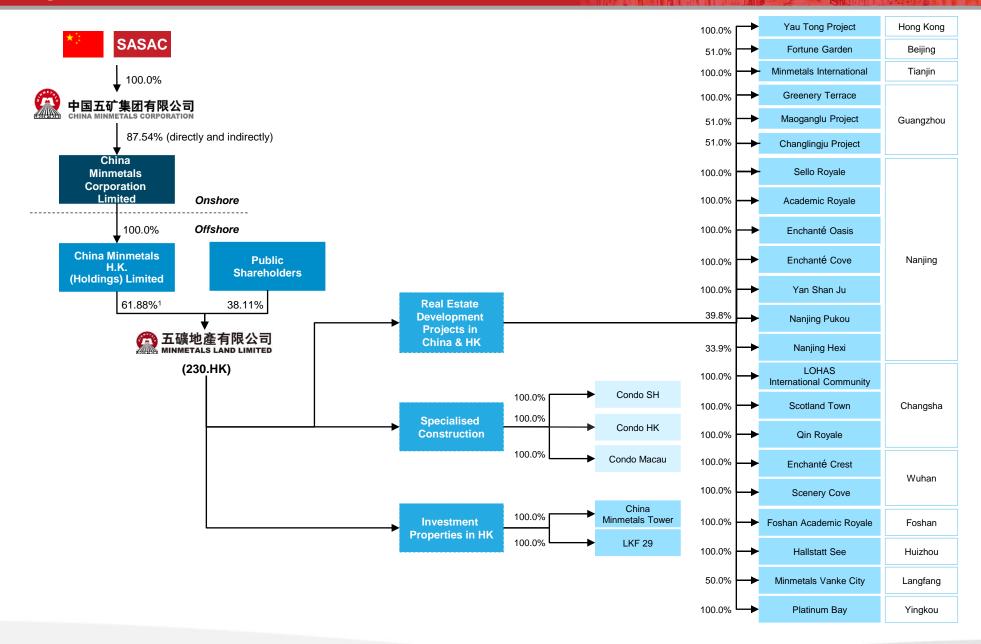
	• Minmetals Land ("MML", 230-HK) is listed on SEHK since 1991,	Land bank snapshot ¹
Real estate flagship and key business segment of the China Minmetals Corporation	 acquired by China Minmetals Corporation ("CMC") in 2003. CMC is one of the first 16 SOEs approved by SASAC to engage in property development as one of its principal business. CMC is a leading global metals and mining conglomerate which operates under an integrated business platform including real estate and property development and financial services to enhance its overall profitability and provide further diversification and effective hedges against commodity and macroeconomic cycles. It was ranked 112nd in 2019 among the Fortune Global 500 in terms of revenue for the year ended 31 December 2018. 	 "4+X" regions 4 economic zones: Pan Bohai Rim, Yangtze River Delta, Central China and Pearl River Delta X region: opportunistic cities 11 cities Hong Kong, Beijing, Tianjin, Nanijng Cunngzhou, Eeshan
Diversified business model with quality property portfolio	 MML has a diversified business model with its core business in real estate development, supported by specialised construction business and 2 premium investment properties located in Tsim Sha Tsui and Central districts in Hong Kong. MML has 22 development projects located in 11 cities in the Pan Bohai Rim, Yangtze River Delta, Central China and Pearl River Delta Region in China & Hong Kong¹, which focus primarily on mid- to high-end residential property segment. 	Nanjing, Guangzhou, Foshan, Changsha, Wuhan, Huizhou, Langfang, Yingkou Iand bank • Total: 4.24m sq.m ¹ Central China Pearl River Delta Summary of real estate development business
	 MML has been diversifying its business scope with existing footprint and pipelines in asset management, industrial real estate and property management services. 	(*000 RMB) (RMB/sq.m) 20,000 20,700 19,400 21,700 19,000 24,000
Solid financial background with strong liquidity	 Solid financial support provided by parent in addition to established access to capital markets and diversified funding channels in China and Hong Kong Strong liquidity with total cash balance of HK\$4.59billion¹. and unutilised banking facility of HK\$8.35 billion, Net Gearing Ratio of 74.2% 	15,000 10,000 5,000 0 2015 2016 2017 2018 Target 2019 16,000 8,000 0 16,000 0 16,000 0 10,000

Contracted sales

NIL ZOUTH PLICE

---- Contracted ASP

Corporate Structure



一些圖之



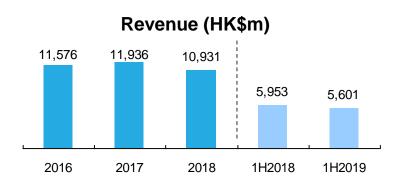
Section 2

Financial Review

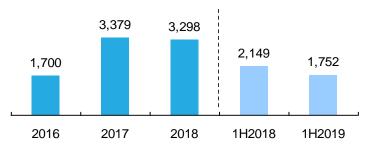


Financial Summary – Income Statement

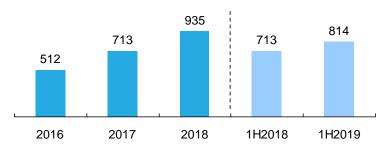
(HK\$m)	1H19	1H18	Y-o-Y change
Revenue	5,601	5,953	-5.9%
Gross Profit	1,986	2,370	-16.2%
Core operating profit (excl. asset revaluation & Finance income/costs and share of results from associates and JVs)	1,752	2,149	-18.5%
Profit for the year	1,094	1,269	-13.8%
Profit attributable to equity holders	814	713	+14.1%
Core EPS ¹ (HK cents)	22.4	19.1	+17.0%
EPS - Basic (HK cents)	24.3	21.3	+14.1%



Core Operating Profit (HK\$m)

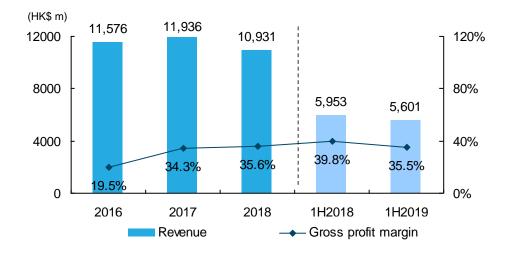


Profit attributable to equity holders (HK\$m)



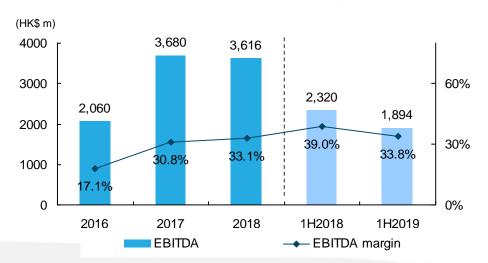


Financial Summary – Income Statement (cont'd)

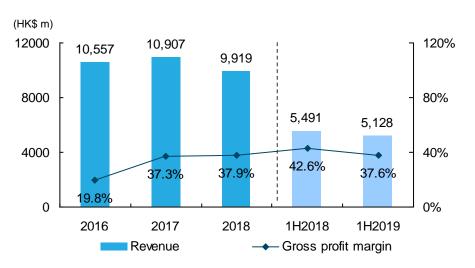


Revenue & Gross Profit margin

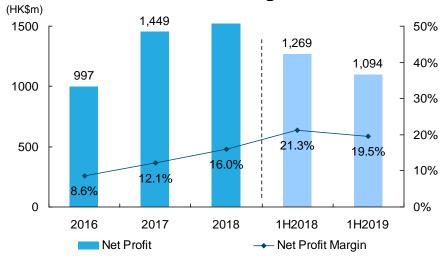
EBITDA and EBITDA margin



Real Estate Segment Revenue & Gross Profit margin



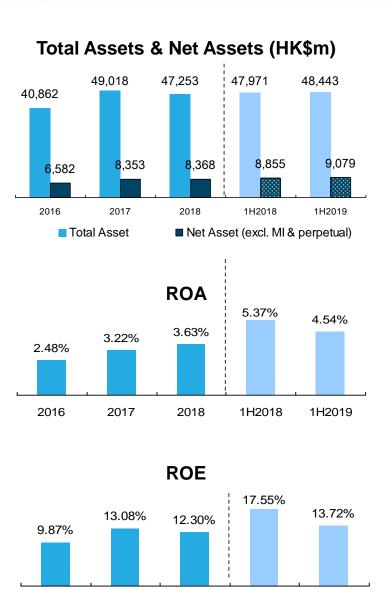
Net Profit margin





Financial Summary – Balance Sheet

(HK\$m)	30 Jun 2019	31 Dec 2018	Change
Cash and Bank Balance	4,590	3,809	+20.5%
Total Assets	48,443	47,253	+2.5%
Contract Liabilities	5,044	6,120	-17.6%
Net Assets (Ex. MI and perpetual)	9,079	8,368	+8.5%
Book NAV per share (HK\$) (Ex. MI and perpetual)	2.71	2.50	+8.5%
ROA ¹	4.54%	3.63%	+0.91Pct
ROE ²	13.72%	12.30%	+1.42pct



2018

1H2018

Note: 1. Calculation based on the average of Total Assets from the current year and preceding year; for 1H2019, annualized by doubling the 1H2019 returns

2. Calculation based on the average of Total Equity from the current year and preceding year, including perpetual in Total Equity; for 1H2019, annualized by doubling the 1H2019 returns ROE of profit attributable to shareholders / average Equity attributable to shareholders were 11.18% and 9.55% for FY18 and FY17 respectively.

2016

2017



1H2019

Financial Position – Liquidity and Gearing Ratio

Capitalization as of 30 Jun 2019 & 31 Dec 2018

(HK\$ m)	30 Jun 2019	% of Total Cap	31 Dec 2018	% of Total Cap
Total cash ¹	4,590	20.4%	3,809	13.2%
Total debt	16,261	72.3%	15,055	52.2%
Total equity	15,724	69.9%	14,810	51.3%
Total capitalization ²	22,492	100.0%	28,850	100.0%
Total debt/total equity	103.4%		101.6%	
Total debt/total capitalization	72.3%		52.2%	
Net debt ³	11,671	51.9%	11,246	39.0%
Net gearing ⁴	74.2%		75.9%	

Unused banking facilities

(HK\$ m)	30 Jun 2019	31 Dec 2018
Unused banking facilities	8,346	10,558
Total banking facilities	21,260	22,356
% of unused banking facilities	39.2%	47.2%

Effective interest rate as at 30 Jun 2019

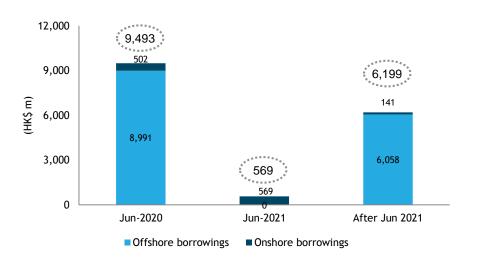
	Borrowings including bond
Off-shore	4.88%
On-shore	5.39%
Weighted Average cost of borrowing	4.92%

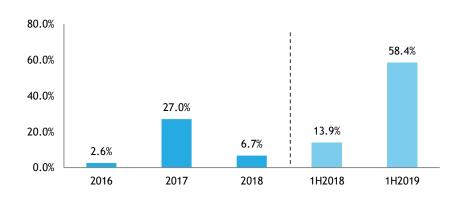
Notes: 1. Total cash included restricted cash

也產有限公司

- 2. Total capitalization is defined as long-term borrowing + total equity
- 3. Net debt is defined as total debt total cash (including restricted cash)

Debt maturity profile as of 30 June 2019

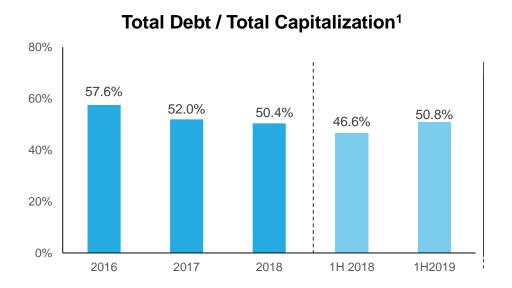




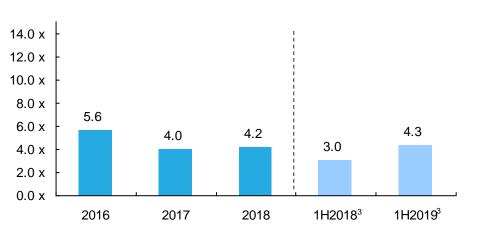
Short term debt as % of total debt

4. Net gearing is defined as net debt divided by total equity

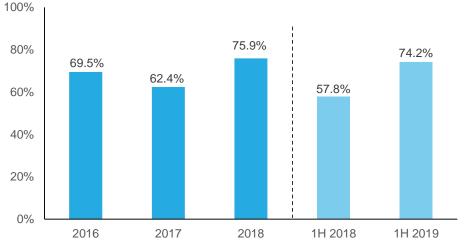
Financial Position – Sound Credit Metrics



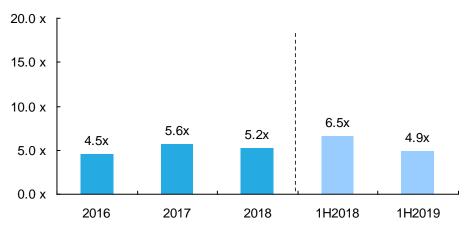
Total Debt / EBITDA



Net Debt² / Total Equity



EBITDA / Total Interest

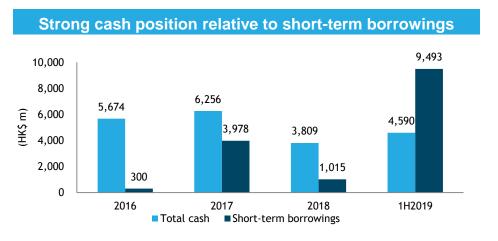


Notes: 1. Total capitalization is defined as long-term borrowing + total equity

- 2. Net debt is defined as total debt total cash (including restricted cash)
- 3. Annualized by multiplying 1H2018 and 1H2019 EBITDA by 2

Financial Management

Prudent financial management with strong liquidity and access to multiple financing channels





五礦地產有限公司 Note: 1. Net debt is defined as total debt – total cash (including restricted cash)

11

Project-level bank loans

Direct financing from CMC

amount is HK\$10.56b

Senior unsecured notes

Shareholder's loan

Banking facilities

Term loans

Mainly construction loans on project level

As of 31 Dec 2018, total banking facility of HK\$22.36b, of which unutilized

In April 2013, raised US\$350m through Reg S only unrated bonds offering. In

On 20 March 2017, entered into a 5.5-year term loan of HK\$5.5b

On 8 June 2016, entered into a 4-year term loan of HK\$6.0b

Debt

•



Section 3

Operational Review



Land Acquisitions since 2016

Investment strategy:

- Deepen our presence in cities with competitive advantage
- Focus on core regional cities
- Expand into selected core Tier-2 cities when appropriate

Project Name	Attributable Interest	Acquisition Date	Aggregate GFA ¹ (sqm)	Land Cost ¹ (RMB m)	Average Land Cost (RMB/sqm)	Pre-sale Launch Plan
Hong Kong Yau Tong Project	100%	03-Aug-2016	53,000	3,416	64,500	3Q2020
Nanjing Enchante Oasis	100%	23-Sep-2016	255,000	3,420	19,100	3Q2019
Nanjing Enchante Cove	100%	23-Sep-2016	144,000	1,610	16,400	3Q2018
Foshan Academic Royale	100%	24-Nov-2016	187,000	1,490	9,900	2Q2018
Guangzhou Greenery Terrace	100%	25-Nov-2016	29,000	330	18,900	2Q2018
Wuhan Enchante Crest	100%	23-May-2017	178,000	770	4,300	3Q2018
Nanjing Pukou G25 Project	39.8%	7-Jul-2017	283,000 (attributable 112,600)	4,150 (attributable 1,652)	14,700	4Q2019
Nanjing Hexi G30 Project	33.9%	7-Jul-2017	230,000 (attributable 78,000)	6,500 (attributable 2,204)	28,300	3Q2019
Wuhan Scenery Cove	100%	14-Sep-2017	210,000	1,011	4,800	3-4Q2018
Guangzhou Maoganglu Project	51%	22-Nov-2018	73,000 (attributable 36,500)	1,090 (attributable 454)	15,000	1Q2020
Guangzhou Changlingju Project	51%	3-Dec-2018	252,000 (attributable 126,000)	2,247 (attributable 1,123)	9,000	2Q2020
Total			1,894,000	26,034	13,800	
			(attributable 1,409,100)	(attributable 17,480)	(attributable 12,400)	

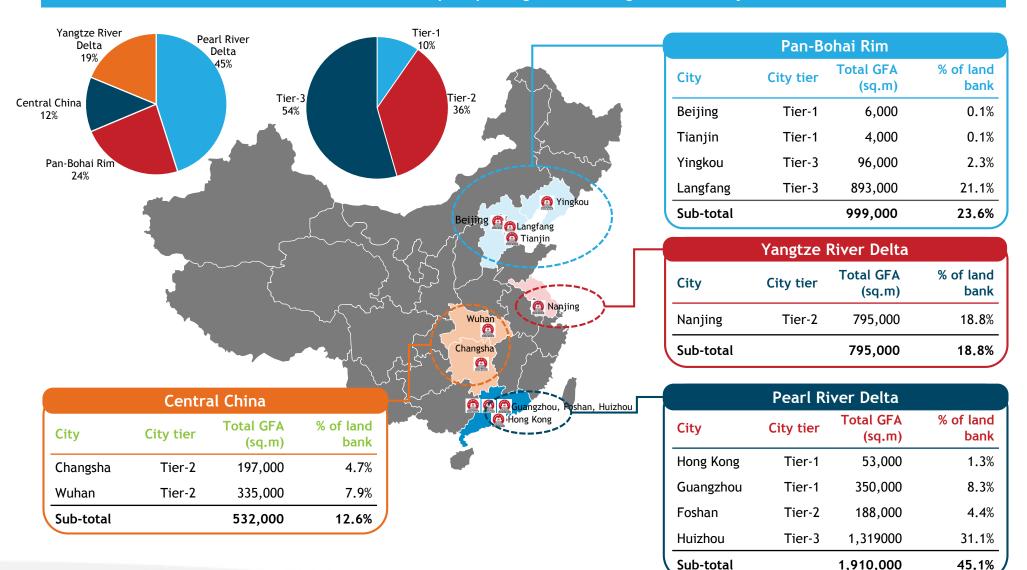
Note:. Average land cost for remaining landbank were RMB7,600 per sq.m. (gross), RMB6,700 per sq.m. (attributable)



MILZON PUPE

Land bank Summary – by Area

Total land bank of 4.24m sq.m¹ spanning over "4+1" regions and 11 major cities



Land bank Summary (cont'd)

As of 30 Jun 2019, MML has 22 projects with land bank of 4.24m sq.m (attributable 78%) in 11 cities

Location / Project	地点/项目	Attributable interest (%)	Site area (sq.m)	Estimated GFA (sq.m)	GFA Completed (sq.m)	GFA under development (sq.m)	GFA held for future development (sq.m)	Land bank (sq.m)
Pan Bohai Rim	环渤海地区							
1. Beijing Fortune Garden	北京如园	51	139,000	414,000	414,000	_	_	6,000
2. Yingkou Platinum Bay	营口五矿·铂海湾	100	396,000	391,000	208,000	168,000	15,000	96,000
3. Langfang Minmetals Vanke City	廊坊五矿万科城	50	550,000	1,180,000	284,000	_	896,000	893,000
4. Tianjin Minmetals International	天津中国五矿商务大厦	100	21,000	183,000	183,000	_	_	4,000
Yangtze River Delta	长三角地区							
5. Nanjing Sello Royale	南京五矿·九玺台	100	179,000	270,000	270,000	—	_	8,000
6. Nanjing Academic Royale	南京五矿·崇文金城	100	136,000	482,000	482,000	—	_	7,000
7. Nanjing Yan Shan Ju	南京晏山居	100	91,000	203,000	203,000	—	_	5,000
8. Nanjing Enchanté Oasis	南京澜悦栖园居	100	95,000	255,000	105,000	150,000	_	197,000
9. Nanjing Enchanté Cove	南京澜悦方山	100	68,000	148,000	148,000	—	-	60,000
10. Nanjing Pukou Project	南京浦口项目	39.8	83,400	285,000	45,000	240,000	_	285,000
11. Nanjing Hexi Project	南京河西项目	33.9	43,000	233,000	_	233,000	_	233,000
Central China	华中地区							
12. Changsha LOHAS Int'l Communi	ty长沙五矿·龙湾国际社区	100	643,000	1,084,000	1084,000	—	_	12,000
13. Changsha Scotland Town	长沙格兰小镇	100	333,000	442,000	442,000	—	_	-
14. Changsha Qin Royale	长沙五矿·沁园金城	100	150,000	560,000	178,000	334,000	48,000	185,000
15. Wuhan Enchanté Crest	武汉澜悦云玺	100	61,000	178,000	_	178,000	_	138,000
16. Wuhan Scenery Cove	武汉万境水岸	100	52,400	215,000	_	215,000	_	197,000
Pearl River Delta	珠三角地区							
17. Huizhou Hallstatt See	惠州五矿·哈施塔特	100	984,000	1,621,000	213,000	179,000	1,229,000	1,319,000
18. Foshan Academic Royale	佛山崇文金城	100	42,500	214,000	-	214,000	—	188,000
19. Guangzhou Greenery Terrace	广州万樾台	100	30,600	29,000	_	29,000	_	25,000
20. Guangzhou Maoganglu Project	广州茅岗路项目	51	14,000	73,000	_	—	73,000	73,000
21. Guangzhou Changlingju Project	广州长岭居项目	51	72,000	252,000	-	—	252,000	252,000
22. Hong Kong Yau Tong Project	香港油塘项目	100	10,500	53,000	_	53,000	_	53,000
Total Note:	总计		4,194,400	8,765,000	4,259,000	1,993,000	2,513,000	4,236,000

全有限公司 S LAND LIMITED Based on 100% interest; It includes GFA completed, PUD and undeveloped but have yet to be contracted for sale as of 30 June 2019

Property Investment

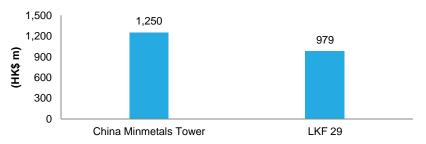
Investment properties

- Two landmark investment properties at prime locations in Hong Kong with a total GFA of 15.8k sq.m with significant assets appreciation potential and strong leasing demand
- Visible future cashflow streams through mid-to-long term leases with credible international and local tenants
- The commercial portion of Hallstatt project in Huizhou has received 4A tourist attraction rating by China National Tourism Administration and under pre-leasing period, key tenants include wedding services, bars, restaurants and theme gift shops



	LKF 29	China Minmetals Tower
Location	Central	Tsim Sha Tsui
Total GFA (sq.m)	~5,036	~10,790
Usage	Office & retail	Office & retail
Occupancy rate ¹	91.5%	87.3%

Fair value of Two Investment Properties² (HK\$ mn)



Rental and management fee Income from Property Investment Segment




Note: 1. As of 30 Jun 2019 and included GFA occupied by CMC & MML 2. As of 30 Jun 2019, including GFA occupied by CMC & MML





Section 4

Strategy and Guidance



Corporate Strategy

Real estate development as core business; Industrial real estate operation and construction in multiple areas as two wings; asset management, property services and real estate finance provides additional business growth

Brand strategy

- Continue to improve brand value by enhancing product and services quality
- Expand value-added services to cover full customer lifecycle

Capital markets strategy

- Expand debt financing channels and lower • financing costs
- Extend shareholder base to improve equity • financing capability
- Explore alternative and innovative financing • and securitization channels

Financial management strategy

- Standardization and automation of financial • management throughout project lifecycle
- Increase profitability by implementing • refined cost control system



Operation strategy

- Accelerate project development lifecycle to increase turnover
- Promote platform integration via entrusted management agreement with CMC
- Utilize ERP system to enhance operational, financial, taxation, inventory management efficiency
- - Replenish land bank via industrial property

Product and services strategy

Develop distinct product lines for residential real estate (high-end, urban, suburban) and commercial real estate ("Live" complex)

「「「「「「「「」」

- Standardized product lines to accommodate rigid demand, upgrading and premium customers needs
- Explore new product lines and services to cover evolving market demands
- Asset light model providing entrusted management services and property management services
- Provides innovative financial arrangement to project . partners

Geographic and land bank strategy

- Deepen regional exposure through "4+1" regional . operation headquarters
- Focus on key markets with economic growth potential (1.5 / 2nd tier provincial capital cities)
- Ensure sufficient land bank via public auction as well as mergers and acquisitions
- operation

Premium Brand for Quality Development

Well-recognized brand name of "Minmetals Land 五矿地产" and quality product offerings

Well recognized brand name 五礦地產有限公司 MINMETALS LAND LIMITED **Top 100 Excellent Chinese Real** Estate Developers in 2017–48th 2017 Guandian Real Estate New Media Agency **Most Influential Real Estate** Developer in China in 2017 2017 Boao Real Estate Forum **China Blue Chip Real Estate Developer in 2017** 2017 Economic Observer Most Valuable Listed Real Estate **Developer in 2016** 2016 Boao Real Estate Forum Customer value system MID LIFE 幸福生活价值体系

37℃生活服务体系

Residential products								
Product lines	Target customers	Landmark projects						
High-end series	 High-end upgraders and wealthy customers 	を						
Urban series	 First-time purchasers and upgraders 	ACADEMIC ROYALE 第次 全国						
Suburban series	Full customer lifecycle	五矿・哈維塔特 HALISTATI SEE 正 が・ 万境 弦山 (Entrustment-managed)						
	New produc	t lines						
Product line	Target customers	Pipeline projects						
"Live" commercial complex	Customers with lifestyle focus	Taian Shenyang Live Live (Entrustment-managed) (Entrustment-managed)						
Industrial real estate	 Industrial real estate parks 	Pipeline industrial park projects in Nanjing, Chengdu and Jinan						



	2019 Target	2018 Actual	2019 to 2018 YoY Change
1) Contracted sales (RMB million)	10,000	6,818	+47%
2) Contracted sales (s.q.m)	540,000	445,200	+21%
3) GFA under construction (sqm)	3,040,000	2,470,000	+23%
4) GFA completed (sqm)	792,000	485,000	+63%
5) Area available for sale/pre-sale (sqm)	920,000	780,000	+18%
6) Resources available for sale/pre-sale (RMB million)	17,500	12,200	+43%
7) Sell-through rate (item 1/6)	57%	56%	+1pct
8) Cash collection rate	79%	74%	+5pct
9) New land acquisition (sq.m.)	500,000 ¹	325,000	+54%
10) New land bank acquisition (RMB million)	6,000 ¹	3,337	+80%
11) Outstanding land premium (HK\$ million)	-	1,820	-

1H2019 Contracted sales performance

Project Name	Attributable Interest	1H2019 CS RMB (m)	1H2019 CS GFA (sq.m)	1H2019 CS ASP (RMB)	1H2018 CS RMB (m)	1H2018 CS GFA (sq.m)	1H2018 CS ASP (RMB)
Beijing Fortune Garden 北京如园	51.0%	18	5,222	3,436	969	12,809	75,628
Yingkou Platinum Bay 营口五矿 铂海湾	100.0%	203	31,173	6,527	274	40,566	6,757
Langfang Harrow Town 廊坊哈洛小镇	50.0%	12	868	13,759	-	-	-
Nanjing Sello Royale 南京五矿●九玺台	100.0%	-	-	-	21	931	22,448
Nanjing Academic Royale 南京五矿∙崇文金城	100.0%	37	674	54,566	125	2,814	44,287
Nanjing Yan Shan Ju# 南京晏山居 [#]	100.0%	16	304	52,955	92	1,114	82,225
Nanjing Enchanté Oasis 南京五矿∙澜悦栖原	100.0%	1,007	32,373	31,093	-	-	-
Nanjing Enchanté Cove 南京五矿●澜悦方山	100.0%	1,181	43,655	27,058	-	-	-
Changsha LOHAS Intl Community# 长沙五矿●龙湾国际社区 [#]	100.0%	13	351	36,443	137	5,208	26,260
Changsha Scotland Town 长沙格兰小镇	100.0%	1	98	10,521	25	2,830	8,819
Changsha Qin Royale 长沙五矿∙沁园金城	100.0%	213	23,987	8,898	1,023	108,746	9,410
Wuhan Enchanté Crest 武汉五矿∙澜悦云玺	100.0%	161	12,889	12,477	-	-	-
Wuhan Scenery Cove 武汉万境水岸	100.0%	209	15,683	13,326	-	-	-
Huizhou Hallstatt See 惠州 <i>五矿</i> ●哈施塔特	100.0%	414	46,677	8,865	146	11,556	12,633
Foshan Academic Royale 佛山五矿∙崇文金城	100.0%	444	15,352	28,904	-	-	-
Guangzhou Greenery Terrace 广州万樾台	100.0%	181	2,538	71,475	-	-	-
Total 五確地產有限公司		4,110	231,844	17,729	2,812	186,574	15,006

五礦地產有限公司


Note: *The difference in contracted ASP for 2018 and 2019 was mainly due to the change in product mix.

MILZACHIY IFIT



Section 5

- Appendix Company History
 - China Minmetals Corporation
 - Hong Kong Projects



Company History

1991

 Laws Property Holdings Limited (predecessor of ONFEM Holdings Limited) was listed on HKSE (Stock code: 230-HK)

2008

2009

•

•

•

issue

HK\$172m

HK\$537m

993

 China Nonferrous Metals Group acquired Laws Property Holdings Limited and renamed as ONFEM Holdings Limited (predecessor of MML)

2003

 China Minmetals H.K. (Holdings) Ltd. officially took up the controlling interests in ONFEM Holdings

2005

 First land acquisition through public auction in Nanjing

2007 🔰

- Company's name changed to "Minmetals Land Limited"
- SASAC approved the inclusion of property development as one of the core businesses of CMC; MML became the sole real estate listed flagship platform of CMC
- Expansion into Changsha by land acquisition

•

2010

- Land acquisition: Huizhou (Guangdong), Yingkou (Liaoning) and Beijing
- 4th Asset injection: Injection by CMC for entire interests in two projects, Minmetals Int'l in Tianjin and Scotland Town in Changsha, and 49% interests in LOHAS Int'l Community in Changsha with asset value of HK\$1.4b

2011

- Land acquisition: Nanjing Jiangning Sello Royale project of GFA approx. 179,000 sq.m
- 4-year syndicated loan of HK\$5.0b

2012

Contracted sales reached
 RMB5b

2013/2014

- Completed land acquisitions in Nanjing and Changsha and added a total GFA of approx.
 937k sq.m for a total of RMB 5.3b
- US\$350 million USD Bond Issue
- 5-year syndicated loan renewal of HK\$5.3b

2016

- Entered into entrusted management agreement with CMC regarding 25 real estate development and management projects
- Changed Chinese name to "五礦地產有限公司", reinforcing MML's position as the sole listed real estate platform of China Minmetals"
- 4-year syndicated loan of HK\$6.0b

THE MERICAN PERFEC

- Land acquisition: Hong Kong Yau Tong project with GFA of approx. 566,700sq.ft. for HK\$4.0b
- Land acquisition: 2 sites in Nanjing, 1 site in Guangzhou, 1 site in Foshan for a total of RMB10.3b with aggregate GFA of 497,500 sq.m

2017

- Term loan facility of HK\$5.5b
- Land acquisition: Nanjing Pukou project with estimated GFA of 283,000 sq.m for RMB4.2b
- Land acquisition: Nanjing Hexi project with estimated GFA of 230,000 sq.m for RMB6.5b
- Land acquisition: Wuhan Enchanté Crest project with estimated GFA of 178,000 sq.m for RMB770m
- Land acquisition: Wuhan Scenery Cove project with estimated GFA of 210,000 sq.m for RMB1.0b

2018

- US\$200 million USD NC3 Perpetual Issue
 - US\$300 million USD 3yr Senior Bond Issue
- 4 year club loan of HK\$3.5bn, 2 revolving credit loan totaling HK\$2.28bn
- obtained quota to issue up to RMB5.0 billion ABN, and issued the first tranche of ABN products
- Land acquisition: 2 land acquisitions in Guangzhou with total estimated GFA of 325,000 sq.m for a total of RMB3.3bn

1990s – 2007 Founding of MML 2008 – 2009 Asset and capital injection

1st Asset injection: MML acquired China

Minmetals Tower from China Minmetals

H.K. (Holdings) Ltd. for asset value of

1st Fund raising: Completion of the first

2nd Fund raising: Completion of share

3rd Fund raising: Completion of share

proceeds of Jin Mao transaction by CMC

cash portion of HK\$356m through rights

proceeds of Jin Mao transaction by CMC

incl. 230m issued shares of Franshion

Properties (China) Limited and cash of

2nd Asset injection: Injected sales

3rd Asset injection: Injected sales

was fully underwritten by CMC

placement of HK\$466m

placement of HK\$956m

rights issue of approx. HK\$524m which

2010 – 2015 Geographic expansion 2016 – 2017 Platform consolidation and strengthening



China Minmetals Corporation ("CMC")

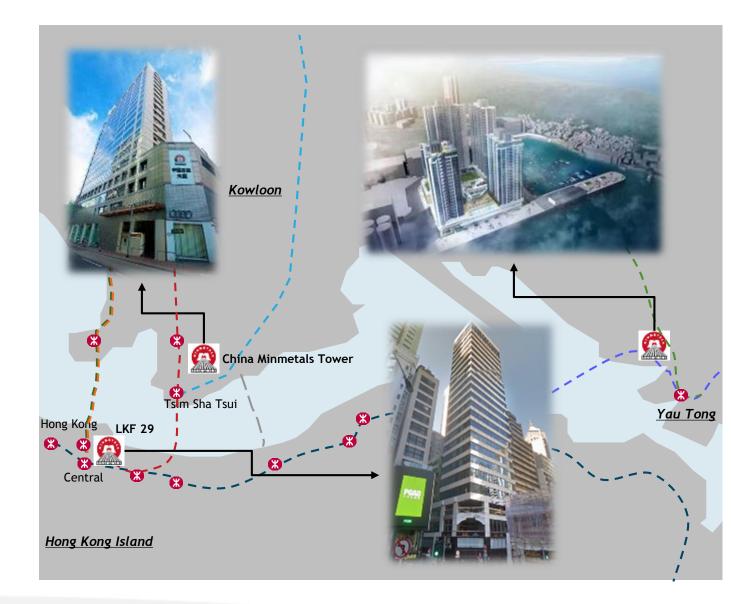
Founded in 1950 and under the direct supervision of the State Council, CMC Group is a leading vertically integrated commodities group with a global presence and a diversified portfolio of metals and minerals products, enhanced by extensive business platform, including real estate and property development and financial services



Primary metals and mining segment				Extensive business	
Resources development	Metallurgical engineering, construction and equipment manufacturing		Metals and mineral products trading	Real estate and property development	
Global mineral resources development footprint; Supported by international and professional talent; Copper production is ranked at the forefront globally	One of the world's largest contractors for metallurgical engineering; Whole-process design, globally leading technology; China's largest steel structure manufacturing capacity		One of China's largest non-ferrous metals supplier; China's largest integrated supplier of raw metallurgical materials; China's largest steel trading enterprise	One of the first 16 SOEs approved by SASAC to engage in property development as one of its principle business	
 Resources developed include non- ferrous (copper, lead, aluminum, zinc, antimony etc.) and ferrous (iron, nickel etc.) metals Focus on Asia, Oceania, South America and Africa 	 Steel metallurgical engineering, non- ferrous metallurgical engineering Metallurgical equipment manufacturing, steel structure manufacturing 		 Trade both non-ferrous and ferrous metals Cooperation with Alibaba on steel logistics Created "www.wuage.com", a steel e-commerce platform under Minmetals Steel 	 ✓ The sole Hong Kong listed real estate development flagship platform of CMC, engaged in: Real estate development Property investment Specialised construction ✓ Entrusted Agreement to provide management services to CMC for 25 real estate development and management projects 	
New energy and new materials		Smelting and processing		Infrastructure and urbanisation construction	Financial services
The world's major tungsten producer; One of China's top 6 rare earth industry conglomerate Development and production of new energy and materials		One of China's largest non-ferrous and ferrous metallurgical players		Complete industry chain advantage One-stop service Robust technology capability	Full-license financial services platform
				Δ.	hut
 Trade both non-ferrous and ferrous metals Cooperation with Alibaba on steel logistics Created "www.wuage.com", a steel e-commerce platform under Minmetals Steel 		 Key base metals (copper, lead and zinc) smelting enterprise Ferro-alloy and steel metallurgical processing 		 Urban underground integrated pipeline network Housing construction Transportation infrastructure Environmental projects Energy management Other construction 	 Committed to provide complete financial services solutions to customers Internal financial services Securities, trusts, futures, leasing, insurance, investment and banking



Hong Kong Projects



Investment properties

- Two landmark investment properties at prime locations in Hong Kong with a total GFA of 15.8k sq.m with significant assets appreciation potential and strong leasing demand
- Visible future cashflow streams through mid-to-long term leases with credible international and local tenants

Development property

- Yau Tong project is the first development project of MML in Hong Kong, located at the junction of Shung Shun Street and Yan Yue Wai, Yau Tong, Kowloon
 - The project has a site area of approximately 10,500 sq.m and a maximum GFA of approximately 53,000 sq.m
 - The project has started construction in Dec 2017 and is expected to launch pre-sale in 3Q 2020
 - MML planned to develop it into a mid to high end high-rise residential community with waterfront promenade and 20,000 sq. ft on-site gardens and common area, which consists of four high-rise blocks with 688 units which are mostly medium-sized, to owner occupier and upgrade demand from single and expanding families

Disclaimer

This presentation has been prepared by Minmetals Land Limited (the "Company") solely for use at this presentation. The information contained in this presentation has not been independently verified. It reflects prevailing conditions and the Company views as of this date, which are accordingly subject to change without notice. This presentation is incomplete without reference to, and should be viewed solely in conjunction with, the oral briefing provided by the Company and may not be disclosed to and duplicated for any third party or used for any other purpose without the prior written consent of the Company.

No representation and warranty, express or implied, is made and no reliance on the accuracy, fairness or completeness of the information presented. The Company, its affiliates and representatives accept no liability whatsoever for any losses arising from any information contained in this presentation.

This presentation contained forward-looking statements that involves risks and uncertainties. All statements other than statements of historical fact are forward-looking statements. You should not rely upon forward-looking statements as predictions of future events. The Company undertakes no obligation to update or revise any forward-looking statements, whether as a result of new information, future events or otherwise.

Information relating to China Minmetals Corporation ("CMC") are extracted from the official website of CMC and its subsidiaries or other of their publications. Such information has not been independently verified by the Company and may or may not be accurate or up-to-date.

